
INSTRUCTION MANUAL DEHUMIDIFIER ADH130



Please keep this manual for further reference!

CONTENTS

CAUTIONS	1
SPECIFICATIONS	2
FEATURES	2
DRAWINGS	3
OPERATIONS	4
AUTO DRAINAGE AND MAINTENANCE	6
TROUBLE SHOOT GUIDE	7

CAUTIONS

- 1. Unplug the power supply before cleaning or storing the machine.
- 2. Never immerse the machine into water or other liquids.
- 3. Do not put the machine close to heat-generating devices, including flammable or dangerous materials.
- 4. Do not put fingers or other items into air inlet or air outlet.
- 5. Do not sit, stand or put heavy objects on the machine.
- 6. Never operate the machine when the power cord or plug is damaged. This may cause damage or injury. Please contact your local distributor for service issues.
- 7. This dehumidifier should only be used by adults who have read the manual and understand the operating procedure of the unit.
- 8. The dehumidifier is not to be used by persons (including children) with reduced physical, sensory or mental capabilities, or lack of experience and knowledge, unless they have been given supervision or instruction by an adult.
- 9. Install the machine on flat surface to minimize vibration and or noise.
- 10. Never insert any other objects into the machine body.
- 11. If the supply cord is damaged, it must be replaced by the distributor or qualified electrician.



Never repair or remove plug and or power cord. Any repairs should be completed by qualified electrician or distributor.

SPECIFICATIONS

DEHUMIDIFIER Model No.: ADH130		
Power Consumption& Current	945W/8.3A @80°F, 60% RH	
	1140W/10.6A @86°F, 80% RH	
Refrigerant Charge	R410A/26.8oz (760g)	
Dehumidify Capacity	130Pints/Day @80°F, 60% RH	
	200Pints/Day @86°F, 80% RH	
Maximum Design Pressure	High Side: 522psig (3.6MPa)	
	Low Side: 240psig (1.65MPa)	
BCSC	15A	
Compressor Input	RLA: 9.1A LRA:50.5A	
Fan Motor Power	0.187HP	
Intertek		

FEATURES

Movable, Easy for Storage: The unit is equipped with durable rubber wheels and can be stacked for storing.

Wide Operating Temperature Range: The machines operating range is 33°F to 100 °F.

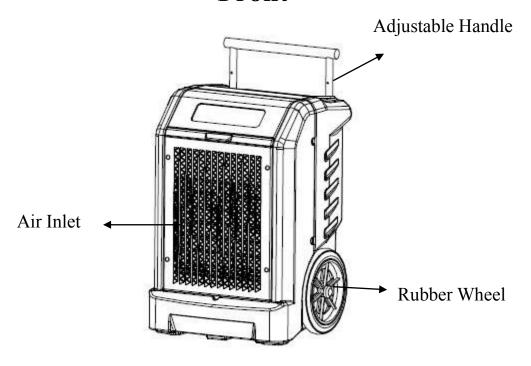
Timer: The unit can be programmed to operate on a timer.

Energy-saving Design: Low power consumption design.

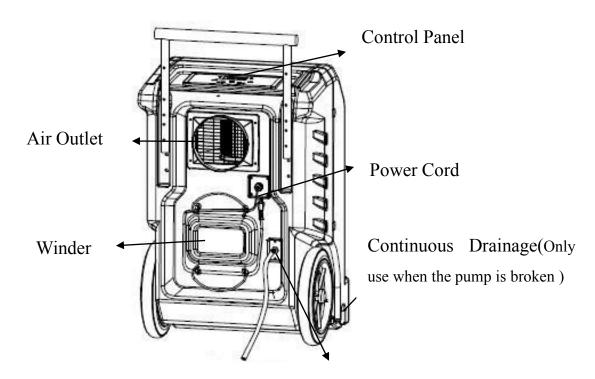
Auto Drainage and Continuous Drainage. Unit is equipped with a built-in pump to automatically drain the water out. When the pump is broken, the machine can still do continuous drainage.

DRAWINGS

Front



Back



Water Hose Connector (Auto Drainage)

OPERATION





Power Button: When the machine is in the standby mode, the display screen will be displayed in low light LED.

To start the dehumidifier, press the power button. Concurrently, the display screen will light up and the unit will run in continuous dehumidify mode. Press the power button again to turn off the machine, and the fan will shut down 1 minute later.

Timer Button: Press and hold the timer button for 3 seconds to increase the timer setting hour by hour, and users can decrease the timer setting by pressing the purge button. When the machine is in the standby mode, press the timer button to set the start-up time; when the machine is running, press it to set the shutdown time. The timing setting range is from 0 to 24 hours.

Purge Button (Manual Drainage): Press and hold the purge button for 3 seconds, the machine will drain the water automatically by the built-in pump. After 30 seconds, the pump stops draining, then the indicator turns off.




Defrosting Indicator: When the machine is defrosting, this indicator turns on. After defrosting, it turns off.



Water Full Indicator: When the water pump is broken or when the user manually PURGE the water out, this indicator

light turns on



Display Screen: The default temperature display is Celsius temperature. When the machine is in standby mode, press the power

button for 5 seconds to switch to Fahrenheit temperature. When the machine is running, it shows the temperature and humidity of the inlet air and outlet air. It displays the running time when it is in running mode; and displays the setting timing when users set time.

Memory Function: If there is a power outage or the unit shuts off it will auto restart to its original settings once power is restored. It will also continue dehumidifying after restarting from the standby mode.

AUTO DRAINAGE AND MAINTENANCE

A Pleas

Please disconnect the power supply before cleaning or

conducting maintenance.

Continuous Drainage: Connect one side of a 3/4" water hose to the

continuous drainage connection hole located at the bottom side of the unit.

This function can only be used when the inside water pump is broken.

Cleaning: Clean the unit body with a soft damp cloth. Do not submerse

or place water on the unit or control panel. Water may damage the

electronic components of the unit. Do not use chemical solvent such as

benzene, alcohol, gasoline or other heavy-duty cleaner. The surface may

become damaged or deformed.

Cleaning the Air Filter:

Step 1: Pull out the air filter gently.

Step 2: Use a vacuum cleaner to remove the dirt on the surface of the air

filter. If the air filter is exceptionally dirty, immerse it gently into warm

water (about 40°C) with a neutral detergent, rinse and dry it thoroughly.

Step 3: Insert the filter back into the unit.

Dehumidifier Storage:

- 1. Push PURGE button to empty the water before transportation or storage.
- 2. Transport and store the machine upright.
- 3. Stack machines in warehouse to save space.

TROUBLE SHOOT GUIDE

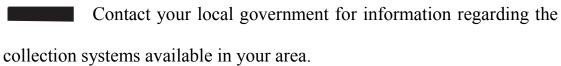
Trouble	Possible Cause	Solution
Error Code: E1	Copper head sensor breakdown	Replace it
Error Code: E2	Air inlet temperature and humidity sensor breakdown	Replace it
Error Code: E3	Air outlet temperature and humidity sensor breakdown	Replace it
Error Code: E4	Water pump failure	Replace it
Error Code: E5	4-way valve failure	Replace it

Cautions:

If unit malfunctions turn off the unit and unplug it immediately. Please contact your distributor for service issues.



Do not dispose of electrical appliances in local landfills, or municipal waste locations. Many parts are recyclable.





LIMITED WARRANTY

AmeriCool warrants all AmeriCool products to be free from defects in materials or workmanship, under normal use and service, for a period of 12 months from the date of purchase to the end user (original invoice must be provided). AmeriCool warrants that the compressor will be free from defects in materials and workmanship for 12 months from the date of purchase to the end user.

AmeriCool's obligation under this warranty is limited to the repair or replacement at its option, of any part or parts, which, upon Americol's examination are shown to be defective, or at Ameri-Cool's option, the return of the purchase price to the purchaser.

Correction of such defects by repair or replacement, or at AmeriCool's option, the return of the purchase price shall constitute fulfillment of warranty obligations to the purchaser. This warranty does not cover defects or malfunctions which result from causes beyond AmeriCool's control, including, without limitation,(i) unusal physical or electrical stress:(ii) accident, neglect, abuse, misuse or other abnormal use; (iii) failure to perform routine maintenance in accordance with AmeriCool's recommended procedures; (iv)normal wear and tear; (v) repairs or attempted repairs by an unauthorized person; (vi) modifications or alterations to the Products; (vii) use with parts or devices not supplied or approved by AmeriCool (viii) improper installation or service; (ix) shipping damage to any units or spare parts during shipping. This includes and is not limited to compressors, evaporators and condenser coils. This warranty shall extend only to the original end-user and shall be void if any labels or other identifying marks permanently affixed to Products when shipped by AmeriCool are removed, altered, defaced or obliterated.

TO THE EXTENT PERMITTED BY LAW, THIS WARRANTY, AS LIMITED HEREIN, SHALL BE IN LIEU OF AND EXCLUSIVE OF ALL OTHER WARRANTIES, EITHER EXPRESSED OR IMPLIED, ON THE PART OF AMERICOOL INC., OR WELTEM CO.,LTD. WHETHER ARISING FROM LAW, COURSE OF DEALING, USAGE OF TRADE, OR OTHERWISE, INCLUDING WITHOUT LIMITATION ANY IMPLIED WARRANTY OF MERCHANT-ABILITY OR FITNESS OF A PARTICULAR PURP OSE OR ANY LIABILITY FOR COMMERCIAL LOSSES BASED UPON NEGLIGENCE OR MANUFACTURER'S STRICT LIABILITY. EXCEPT AS EXPRESSLY PROVIDED HEREIN,NEITHER AMERICOOL, INC., NOR WELTEM CO., LTD. WILL, IN ANY EVENT, BE LIABLE FOR LOST PROFITS, COSTS OF PROCESSING,INJURY, GOODWILL, OR ANY OTHER CONSEQUENTIAL DAMAGES OF ANY KIND ARISING FROM BREACH OF THIS WARRANTY.

Manufactured in Weltem Co., Ltd., 154, Jayumuyeok 3-gil, Masanhoewon-gu, Changwon-City, Gyeongsangnam-do, Republic of KOREA 51340 www.weltem.com

Distributed by Americool,Inc. In the USA (Tel.888-726-6158) WWW.AMERICOOLLIC.COM

Printed in January, 2021